S21 Series



- 3/4" NPT
- Nylon Body
- 2-Way Piloted Diaphragm
- Normally Closed

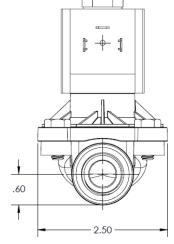


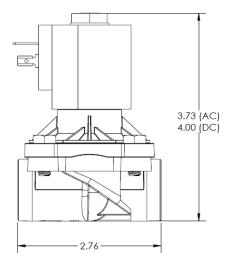
Materials	Seals:		Nitrile, FKM, EPDM
	Orifice:	Pilot	Stainless Steel
		Main	Nylon
Electrical	Standard Housing:		Encapsulated Waterproof Conduit (NEMA 4X)
	Optional Housings:		Metal Conduit, Explosion-Proof (NEMA 7), Grommet
			Open Frame, Junction Box (single or dual knockouts),
			DIN, Contact GC Valves Customer Svc. For others.
	Standard Voltages:		24, 120, 240, AC, 60 and/or 50 Hz. Available
			6, 12, 24 DC
			Contact GC Valves Customer Svc. For Additional
			Voltages
	Voltage Tolerance:		<u>+</u> 10% of applicable volltage
	Coil Classes:		F, H, N
	Standard Lead Length:		24 inches
Operating Temperature	Ambient (Nominal):		32° F to 125° F
Mounting	Position:		Any
Approvals*	Agency:		UL Recognized, CSA Approved, CE Certified

^{*} Not available for all variations

Dimensions/Weight







GC Valves Customer Service: 800-828-0484 (7:30 AM to 5:00 PM ET)

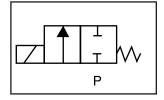
3/4-P-211-1

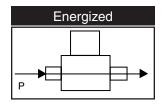


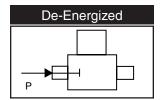
S211 – 3/4" NPT, Nylon Body, Normally Closed

Valve Selection List

Normally Closed







oe Size	Orifice Size		C E	Operating Pressure Differential (psi) Maximum Air/Gas Water			Max Fluid Temp.	Material	Power Consumption (Watts)		Model Code (120V/60HZ — 110V/50HZ) Shown	
NPT	O IN	C _v	Minimu	AC	DC	AC	DC	ਿਜ਼ੀ °F	Seal M	AC	DC	Nylon Body
	3/4	6.7	4	200	150	150	100	180	EPDM	8	10	S211GF02CPEG5
1/2	3/4	6.7	4	200	150	150	100	180	Nitrile	8	10	S211GF02NPEG5
	3/4	6.7	4	200	150	150	100	180	Viton	8	10	S211GF02VPEG5

Part Numbering

1 2 3	4	5	6	7 8	9	10	11	12 13
S 2 1	1	G	F	0 2	C	P	Ε	G 5
Series	Operating Mode	Housing*	Coil Class*	Voltage*	Seal Material	Body Material	Pipe Connection	Orifice Size
S21						G5: 3/4"		

Coil Data

Coil Family						
Type	Size					
AC	S3					
DC	S4					
DC	54					

Frequency (Hz)		60	50
Nominal Power (VA)	Inrush	36	36
	Holding	13	14